

5th Annual

2024 Shoreline Cleanup

Sept 23-28, 2024

Summary Report

as of November 16, 2024



Cleanup Sponsors:



Funding by:





Four Events during the week of September 23-28, 2024

- Seadrift Kickoff
- Matagorda Island WMA Gulf Beach
- Powderhorn State Park
- Saturday Main Event POC, Seadrift, Rockport, Port Lavaca, Matagorda

Participation

- 154 people-days
- 30 Boats
- 548 manhours

Results

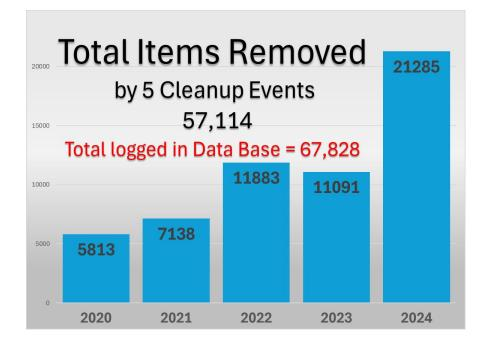
SABP's Marine Debris Removed											
	Cumulative	Sept 2024	Total								
Awful Preventable Five	<u>Aug-24</u>	<u>Cleanup</u>	Removed								
Plastic drink bottles	9626	8393	18019								
Aluminum cans	4386	836	5222								
Plastic bags	3723	1020	4743								
Plastic jugs or containers	1937	678	2615								
Drinking cups	1871	504	2375								
Other Notable Trash											
Shotgun shells	1507	1151	2658								
Fishing gear	1520	586	2106								
Crab trap float only	1598	342	1940								
Total Items Removed	46543	21285	67828								

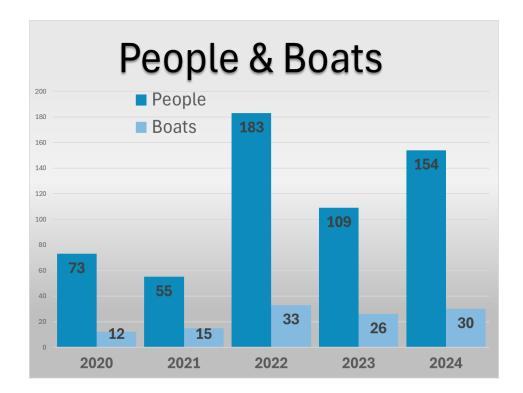
& logged into NOAA Marine Debris Tracker

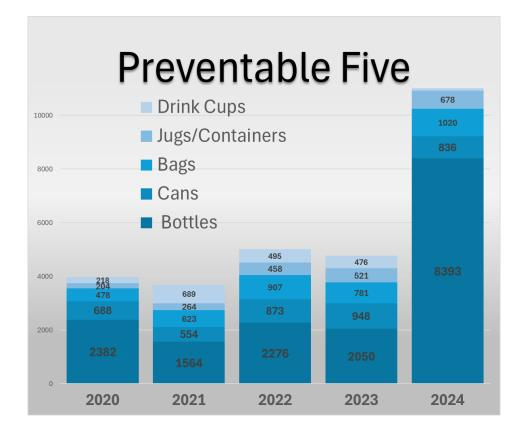
Trash Removed

- o POC TPWD 1780# + 1860# = 3640#
- o Seadrift 1760#
- Rockport 2300# Conn Brown Harbor
- o Rockport 600# Goose Island State Park

Total 8,300# / 4.15 tons







Take-Aways

- In 2024, participants reported the most trash, by count, removed. We logged over 21,000 items- weighing over 4 tons. (Note: Port Lavaca and Matagorda did not weigh trash.)
- Increased participation from last year 154 participant days and 30 boats.
- New areas cleaned:
 - Powderhorn State Park by HEB employee group. Superintendent Sarah Affeldt thanked the group and described plans for Park development.
 - First venture to Gulf Beach thanks to TPWD Wildlife's Patrick Ragusin for his logistical support. The beach is heavily trashed, so the crew focused on removing only drink bottles due to the logistics; removed 5350 bottles. Less than 2 miles were attacked. Would like to do it again!
 - Audubon's Chester Island rookery with Warden Tim Wilkinson.
- 3043 plastic drink bottles were removed from the bay shorelines -- up 50% from last year's 2050 bottles.
- Cumulatively, SABP's Shorelines Cleanups has removed and logged over 57,000 items during its five years. Allan has entered this year's total into SABP's NOAA Marine Debris Tracker project.
- Another 10,700 items have been removed / logged by people who leave the bay cleaner—bringing the total trash removed to nearly 68,000 items.
- First time '**Celebrating a Cleaner Bay**' in the evening after Saturday's main event: great shrimp from Cathy's, wine from Gulf Breeze, plus an interesting and informative presentation from Harte Research Institute's Jace Tunnell.
- Thanks to all who participated. The Bays are cleaner and healthier because you care!
- We are not done yet: SABP will participate in a State-wide Cleanup in May with the Gulf of Mexico Trust. The details of our target are being developed. It will likely be focused on a single area. See Executive Director Jay Kleberg and wife Chrissy's documentary 'Chasing the Tide' at https://chasingthetideseries.com/ about their recent hike of the Texas Gulf Coast. This statewide initiative will increase awareness of plastic pollution and what can be done to address it.

Work to do:

- If you don't see your team included on page 19, your trash was not counted. Will work harder to collect the data sheets next year. It is important to our outreach and education efforts.
- See photos of Bay RATs in action starting on page 7.
- Allan and Brigid piloted an app to improve measurement of shorelines cleaned. It was cumbersome. Will suggest modifications to improve effectiveness for next year.
- We plan an anti-litter program for the bay and local communities (Seadrift & POC) it is just starting.
- Leave the Bay Cleaner!
- Join the Bay R.A.T. Bucket Brigade:




Contact <u>AllanRBerger@outlook.com</u> to get your Bucket.

Bay RATs in Action!

































Page **13** of **21**












Page **15** of **21**







Appendix

					/	/	/				/		/ /	ants /	/ /	/ /	/	//		/ /	///		/ /	/ /
										55170 ¹⁰ 10 ¹ 10 ¹⁰	2	2510	CONSIGNATION OF THE PARTY OF TH	\$ ⁶	/ /	/ /	/ /							
				croles out	85/				STITUS	moto	ar /	Ine		Jars	refs	/ /				and a		, HD		/ /
2024 \$	Shorelines		Botes	Dink	alterne	In	3/2		50°	, 	\$ in		19 Othe	2	Hall MDS	636	Pier	85 Ne	STIC FOR	in She		RENOV	ų / .	
CI	eanup	~	15 ⁵ 212	Cales Both		uninum B	NOOL CE	2/2	Floats Floats	St K	Sing on	sel d	Contraction of the second	\$/\$	Hairers	SSIE Bags	Pier Pier	as he as	ang For	inedi she	HER ITEMS	REMOVED	E HOUR	Boals
	Totals	254	8393	125	836	53	342	504	60	459	127	476	678	63	1020	5063	465	368	1151	1102	21285	154	548	30
Seadrift	Monday, 9/23/24	4	145	40	14	1	11	36	0	38	3	12	20	0	130	258	57	4	69	117	934		9	
	Berger Dillon	4	145	19 4	25	1	36	36	0	38	6	12	20 51	1	60	258	6	4	10	117	934 470	3	9	1
	CBBEP	4	79	2	13	0	25	19	1	5	6	8	13	5	10	73	12	2	20	51	344	2	8	1
	Larson	0	2	2	2	0	20	1	1	0	0	0	1	0	2	1	8	0	20	11	35	4	14	1
	Texas Chrome	4	134	2	23	3	41	30	5	15	12	6	3	9	45	324	18	1	110	13	794	3	9	1
	Team Misson	5	24	2	4	3	24	3	2	11	0	2	4	0	12	31	2	0	5	14	143	5	20	1
	TWDB	2	11	3	1	0	17	0	0	4	4	1	2	0	12	13	8	0	0	10	86	4	11	1
		31	498	34	82	8	156			75	31	33	94	15	271	835	111	8	216	227	2806	25	83	7
Matagorda Island	Wednesday 9/25/24	54	5053																		5053	14	84	3
Powderhorn SP	Friday 9/27/24										_		10	_		07(= 0.0			└─── ┤
	Bottle Captains	6	80	4	1	7	8	11	0	20	3	4	10	0	52	274	55	15	10	9	563	4	9.25	┣───┤
	Krazy Kayaks	3	160	0	70	0	0	4	0	10	6	101	11	1	15	70	18	3	31	20	520	3	8	
	Powderhorn Pilots Public Affairs		58	3	12	2	2	4	0	5	0	16 2	9 4	0	50 2	282	21	12	22	53	551 568	3		
	Shoreline Showboats	6 6	156 45	16 5	6 31	0	0	4	0	13 6	3	16	4	1	18	311 63	20 5	21 3	13	9 4	227	4	10 10.5	
	Shoreline Showboats	26	45	28	120	9	10	33	4	54	13	139	37	2	137	1000	119	54	76	95	2429	18	40	0
		20	499	20	120	9	10	33	4	54	13	139	37	2	13/	1000	119	54	/0	95	2429	10	40	0
POC & Seadrift	Saturday 9/28/24																							
	Berger Brothers	6	30	3	22	0	1	11	0	2	8	0	15	0	18	76	23	4	0	22	235	2	9	1
	Fins & Feathers	23	462	0	47	0	33	0	26	53	0	20	14	11	3	350	6	46	53	187	1311	5	20	1
	Lone Star Forever	5	150	2	15	8	2	27	0	8	2	2	183	2	87	410	25	4	4	118	1049	4	16	1
	Dobsky-Zorn	12	186	1	53	15	1	100	1	9	0	21	74	9	60	200	30	25	40	5	830	4	9	1
	TF Ranch	2	59	3	35	1	1	6	0	2	0	8	6	0	25	35	0	0	2	9	192	3	12	1
	Roberts	8	69	6	42	0	46	6	0	6	11	39	4	2	56	21	9	4	0	11	332	2	12	1
	Pokluda	4	134	0	26	0	13	21	1	14	1	8	62	0	44	81	1	12	76	7	501	2	9	1
	Bayucos Bums	11	262	1	39	0	37	28	1	133	4	20	15	13	26	255	12	92	175	91	1204	4	15	1
	Earth Wise Collective UHV	4	137	0	14	0	0	1	4	8	5	9	4	1	2	218	2	28	8	87	528	5	15	1
	Pelican Pickers	1	2	5	0	2	0	3	0	1	2	3	7	0	2	6	0	1	0	0	34	3	9	1
	TMCBF	2	14	0	2	0	0	1	0	2	0	0	0	0	1	44	0	1	0	2	67	2	4	1
	Allan	4	38	1	2	0	3	8	0	6	1	13	12	2	6	122	9	11	6	15	255	3	9	1
	Smith	3	69	0	9	0	0	69	0	9	6	3	22	0	8	60	6	8	0	8	277	3	7	
	Cranes	2	72	0	9	3	0	13	0	4	0	1	6	0	41	50	2	5	0	1	207	2	6	
L	Fins & Feathers 9/26/24	16	97	0	60	4	4	17	3	3	14	40	41	0	55	570	64	15	70	87	1144	4	16	1
	UHV Dimitri																				0	5	20	1
	Watson		1		1		3		-		1					10				3	19	4	16	
	Admin/Dockside	105	180-		070					0.00		105	105	10	10.0	0505	100	054	10.1	050	0	10	25	
		103	1782	22	376	33	144	311	36	260	55	187	465	40	434	2508	189	256	434	653	8185	67	229	14
Aransas Bay	Saturday 9/28/24																							
	MAR#3	11	120	1	12	1	2	6	6	1	16	2	23	2	39	168	10	27	95	8	539	3	9	1
	Aransas Bay CCA	7	111	19	83	0	21	5	4	11	5	19	25	0	7	138	5	1	282	9	745	4	20	1
L	Ingalis	12	184	2	96	0	5	8	0	7	1	69	4	0	46	39	2	7	35	16	521	4	24	2
L	Congdon		23		9		2	4				2	3	1	8	24	2		3	15	96	3	9	1
		30	438	22	200	1	30	23	10	19	22	92	55	3	100	369	19	35	415	48	1901	14	62	5
Matagorda Bay	Saturday 9/28/24																							
	Matagorda Bay Foundation	3	50	4	35	2	1	6	1	14	2	23	18	3	40	173	21	12	10	56	471	5	23	1
	Lavaca Bay Foundation	7	73	15	23	0	1	28	0	37	4	2	9	0	38	178	6	3	0	23	440	11	27	0
		10	123	19	58	2	2	34	1	51	6	25	27	3	78	351	27	15	10	79	911	16	49.5	1
1					00	-	-	07		0.	v			v		001					•••			



